6 STEPS to the finished mould set

BRUNNERSchokoladenformen
Chocolate Moulds

Design development

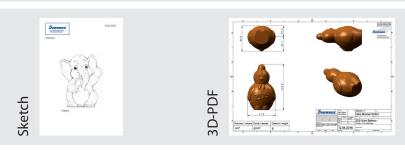
Photo Sample Sketch Number of moulds

Size of mould CUSTOMER INPUT — Production methods

Cavities Type of mould CAD-Data

2

Visualisation

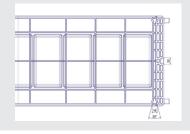



3
Single
cavity sample





Mould layout drawing





1. Milestone
Single cavity
approval
+
Layout
approval


5 Optional Sample mould





2. MilestoneSample mould approval

6 Mould set





3. MilestoneMould set
delivery